

TGJS1 Series Time Relay

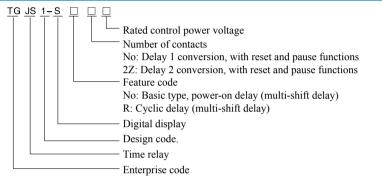


1 Product overview

TGR1 series thermal overload relay (hereafter referred to as "thermal relay") is suitable for overload protection and phase loss protection of in AC 50Hz/60Hz AC motor working for a long time or interruptedly working for a long time with a working voltage up to 690V and below and with a current up to 95A. The thermal relay complies with IEC 60947-4-1 and IEC 60947-5-1 standards. The thermal relay can be inserted into the contactor, and a mounting seat is provided for independent.

The thermal relay can be inserted into the contactor, and a mounting seat is provided for independent installation.

2 Type designation



3 Product parameters

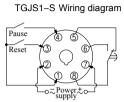
Model	TGJS1-S	TGJS1-S-2Z	TGJS1-SR	TGJS1-SR-2Z
Working method	Power-on delay	Power-on delay	Circular delay	Circular delay
Number of contacts	Delay 1 conversion	Delay 2 conversion	Delay 1 conversion	Delay 2 conversion
Contact capacity	5A 220VAC(resistive) Ue/Ie: AC-15 220V/0.5A; DC-13 24V/0.5A; Ith: 5A			
Power voltage	AC50Hz 36V、110V、127V、220V、380V; DC24V; (Other voltage can be customized)			
Electrical life	1×10^5 times			
Mechanical life	1×10^{6} times			
Delay accuracy	$\leqslant 1\%$			
Ambient temperature	$-5^\circ\mathrm{C} \sim +$ 4 0 $^\circ\mathrm{C}$			
Installation method	Panel-type, with P2CF-08 base provided to realize the device-type or rail-type installation			

Model	Delay range
TGJS1-S	1s∼99min99s, 1min∼99h99min, 0.01s∼99.99s, 0.1s∼999.9s, 1s∼9999s,
TGJS1-S-2Z	0.1min∼999.9min, 1min∼9999min, 0.1h∼999.9h, 10s∼99990s, 1h∼9999h
TGJS1-SR	1min∼99min、1h∼99h、1s∼99s、0.1s∼9.9s、0.1min∼9.9min、
TGJS1-SR-2Z	0.1h∼9.9h、0.01s∼0.99s、10s∼990s、10min∼990min、10h∼990h

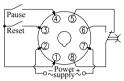


TGJS1 Series Time Relay

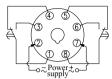
4	Wiring diagram



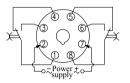
TGJS1-SR Wiring diagram



TGJS1-S-2Z Wiring diagram



TGJS1-SR-2Z Wiring diagram



5 Outline and installation dimension

